Product data sheet

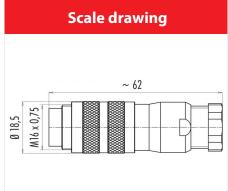
Miniature connectors




Product description M16 IP67 cable connector, Contacts: 8 DIN, 6.0 - 8.0 mm, shieldable, solder, IP68, UL, AISG compliant

Area **M16 IP67 series 423**Order number **99 5671 15 08**







You can find the component part drawing and assembly instructions on the next page.

Technical data

General values

Connector design
Connector locking system
Termination
Wire gauge (mm)
Wire gauge (AWG)
Cable outlet
Upper limit temperature
Lower limit temperature
Customs tariff number
Packaging Unit

Cable data

Approval 1 Approval 2 cable connector screw solder max. 0.75 mm² max. 18 6.0 - 8.0 mm 95 °C - 30 °C 85369010 20

UL

AISG compliant

Electrical values

Rated current (40 °C) Rated voltage Rated impulse voltage Pollution degree Overvoltage category Insulating material group Insulation resistance EMC compliance Degree of protection

Mechanical operation

Material

Contact material Contact plating Contact body material REACH SVHC 5 A 60 V 500 V 1 1 1 1 $2 10^{10} Ω$ $2 10^{10} Ω$

CuZn (brass) Ag (silver) PBT (UL94 V-0) CAS 96-45-7 (Imidazolidine-2-thione)

> 500 Mating cycles

CAS 7439-92-1 (Lead)

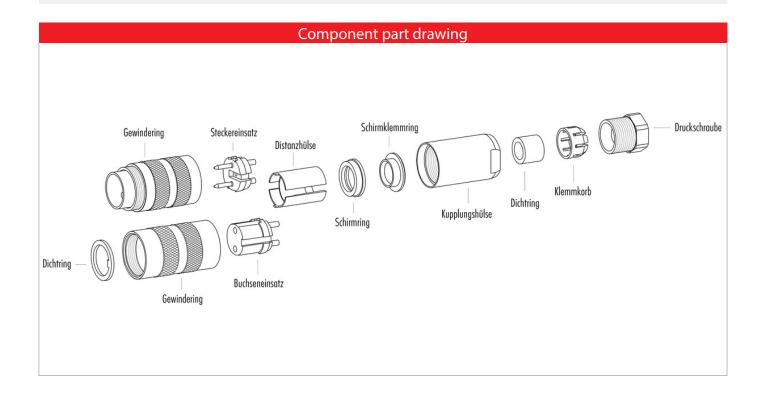
Product data sheet

Miniature connectors



Product description M16 IP67 cable connector, Contacts: 8 DIN, 6.0 - 8.0 mm, shieldable, solder, IP68, UL, AISG compliant

Area **M16 IP67 series 423**Order number **99 5671 15 08**



Gerade Version (Ausführung mit Schirmklemmring) 1. Druckschraube, Klemmkorb, Dichtung, Distanzhülse und ersten Schirmklemmring auffädeln. 2. Litzen abisolieren, Schirm aufweiten und zweiten Schirmklemmring auffädeln. 3. Litzen anlöten, Distanzhülse montieren, die beiden Klemmringe mit dem Schirm zusammenschieben und überstehenden Schirm abschneiden. 4. Übrige Teile gemäß Darstellung montieren.

Product data sheet

Miniature connectors



Product description M16 IP67 cable connector, Contacts: 8 DIN, 6.0 - 8.0 mm, shieldable, solder, IP68, UL, AISG compliant

Area **M16 IP67 series 423**Order number **99 5671 15 08**

Security notices

The connectors are designed for use in plant, control system and electrical equipment. The end user is responsible for checking whether the connectors are suitable for use in other applications.

Connectors with degree of protection IP 67 and IP 68 are not suitable for use under water. When used outdoors, the connectors must be separately protected against corrosion. For further information about IP degrees of protection refer to 'Technical support' in the Download Centre.

To lock the cable connector to the equipment connector, the threaded ring is tightened until it is 'finger-tight' (approx. 50 cNm).